

# How to Access New CE Portal

The CE Portal is where you can find upcoming events, download course materials, take online evaluations, and login to get your CE certificates and transcripts.

This portal is a collaboration between Loma Linda University School of Medicine and the electronic education documentation system, <u>eeds</u>. As a result, some links make take you away from the CE Portal and to the eeds website to access more information.

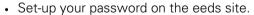
#### Go to Iluhcme.eeds.com

1. Click "Login for Employees" to set-up account



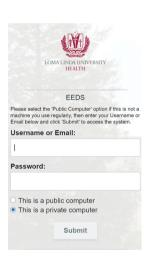
- 2. You will be redirected to login using LLUH username and password.
  - Once you login, you will be sent an email from eeds within one business day to confirm your credentials and to receive a specific PIN # to login in the future.
- Once you receive the email confirmation from eeds, please follow the steps to login and activate your eeds account.











## Signing into eeds account

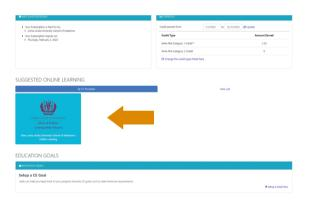
- Go to www.eeds.com and make sure the "Healthcare Professionals" section of the site is selected
- Click the link that says "Log In" at the upper-right side of the page
- Log in with your eeds PIN #.

#### View CME credits under "Statistics"



## School of Medicine Online Learning

• To view online CME and Enduring Material, click on Loma Linda University School of Medicine online learning.



• Click to view Enduring Material to view options, and select one to "continue to enduring material."

